Compact Controller is a Basic Building Block for Wide Array of DC/DC Conversion Solutions

by Victor Khasiev and Hong Ren

Introduction

The LTC3873 is a compact PWM controller that can be used in boost, flyback and SEPIC DC/DC converters. Other features include:

☐ Wide input range, suitable for telecom and industrial applications

One of interesting features of this IC is its programmable current limit. The current sense voltage can be set to 290mV, 110mV or 185mV. This feature allows flexibility in MOSFET selection. If a higher sensing threshold is selected, the circuit is less sensitive to noise and PCB layout.

- \square No R_{SENSE}^{TM} eliminates the need for current-sensing resistor.
- ☐ Programmable soft-start
- ☐ Adjustable current limit enables a wide range of power MOSFETs
- ☐ Pulse-skipping mode maintains constant frequency operation at light loads.
- Extremely small packages: 2.8mm × 2.9mm 8-lead SOT-23 or 3mm × 2mm QFN.

Applications

48V Input, 3.3V, 3A Output Flyback

Figure 1 shows a nonisolated stepdown converter for telecom and industrial applications with a 36V to 72V input range and a 3.3V, 3A output, impressive for such a compact converter. Efficiency is over 85%, resulting in low power loss.

48V Input,

3.3V, 3A Output Isolated Flyback

Figure 3 shows an isolated application. In this case, feedback is provided by the LT4430 optocoupler driver, which controls the PWM via I_{TH} pin of LTC3873.

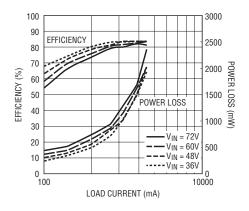


Figure 2. Efficiency of the converter in Figure 1 peaks at 86%.

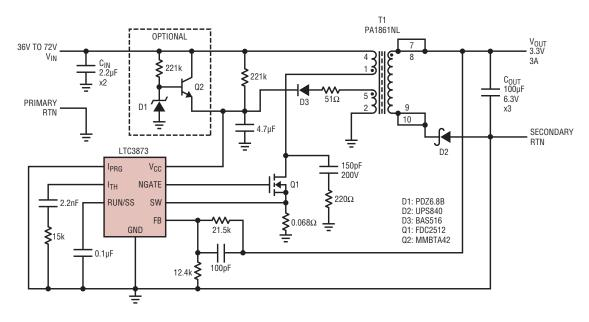


Figure 1. A nonisolated flyback converter

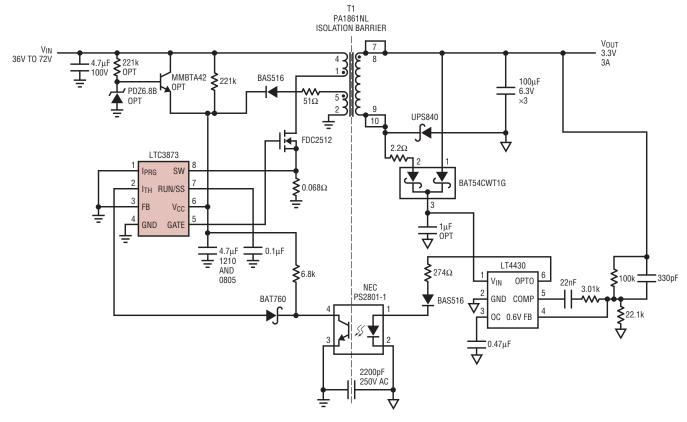


Figure 3. Isolated converter can be controlled by the LT4430 optoisolator driver, which also provides soft-start and overshoot control.

9V-15V Input, 12V, 2A Output SEPIC

Figure 4 shows a SEPIC that converts input voltages that can be higher or lower than the output. The advantage of a SEPIC over a flyback converter is in the higher efficiency and lower EMI.

A SEPIC converter does not provide isolation.

Adjustable Current Limit

One of interesting features of this IC is programmable current limit. The current sense voltage can be set to

T1 4.56μΗ BH510-1009 BH ELECTRONICS V_{IN} 9V TO 15V 100μF 10μF 25V UPS840 Vout 301Ω 2A 47uF 10μF LTC3873 **≨**100k 16V Si4840 SW **IPRG** RUN/SS Ιтн 10nF V_{CC} ₹33.2k NGATE 0.1µF

Figure 4. A SEPIC converter for applications with higher power levels and input voltages that can be higher or lower than the output voltage

 $290 \, \mathrm{mV}, \ 110 \, \mathrm{mV}$ or $185 \, \mathrm{mV}$ by tying the IPRG pin to GND or leaving it floating, respectively. This feature allows flexibility in MOSFET selection. If a higher sensing threshold is selected, the circuit is less sensitive to noise and PCB layout. Keep in mind that a higher sense voltage results in higher power dissipation in the MOSFET.

Conclusion

The LTC3873 is a constant frequency, current mode controller. It requires no sense resistor and can be used in a wide variety of applications as a boost, flyback and SEPIC converter.

Want to know more?
Visit:
www.linear.com
or call
1-800-4-LINEAR